

# **High Gain Lens Horn Antenna**

260 to 400 GHz, WR2.8, 48.5 dBi Gain

### **DESCRIPTION**

Anteral's High Gain Lens Horn Antennas are composed by a rectangular waveguide feeder with high quality standard flange that illuminates a **plano-convex** Teflon (PTFE) lens in order to apply phase correction and achieve superior performance with minimum size. The lenses are designed with optimized hyperbolic profile to reduce the aberration to the minimum. The whole system is encapsulated inside an aluminum cylinder that gives high robustness and it counts with a flat side to be the antenna able to stand in a flat surface.

The LHA-HG-WR2.8 model operates between 260 and 400 GHz with 48.5 dBi nominal mid-band gain and a typical VSWR of 1.5.

## **APPLICATIONS**

High Gain Lens Horn Antennas are especially useful when high gain is required with the minimum size. Therefore, these antennas are widely used in radar applications, communication and meteorological systems among others.

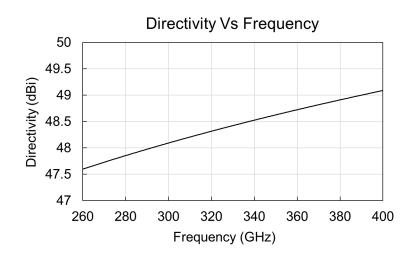
Anteral also offers their Lens Horn Antennas that exhibit also high gain (>30 dBi) with minimum size at frequencies from 8 to 170 GHz.

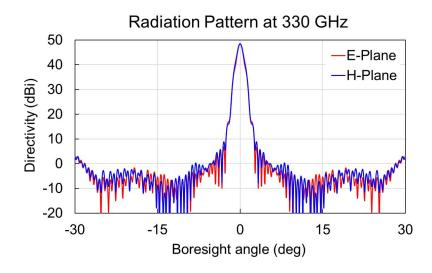
www.anteral.com

# **ELECTRICAL SPECIFICATIONS**

Parameter	Typical value
Frequency	260-400 GHz
Directivity	48.5 dBi
3 dB Beamwidth, E-plane	0.7 deg
3 dB Beamwidth, H-plane	0.7 deg
Sidelobe, E-plane	-33 dB
Sidelobe, H-plane	-36 dB
S11	-14 dB

LHA-HG-WR2.8





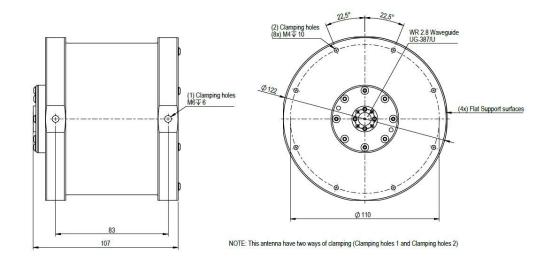


# **MECHANICAL SPECIFICATIONS**

Parameter	Description
Antenna Port	WR-2.8 (0.710 mm x 0.356 mm)
Flange	UG-387/U
Total length	107 mm
Total diameter	122 mm
Total weight	940 g
Horn Material	Aluminum
External Color	Ruby Red

LHA-HG-WR2.8

# **MECHANICAL OUTLINE**



#### Additional notes

Last version: 13/05/2022.

Directivity and radiation pattern data are simulated. Actual values could vary slightly.

